

# Account Statement Guide

How to use your Advisor Services Statement to your advantage.

Own your tomorrow

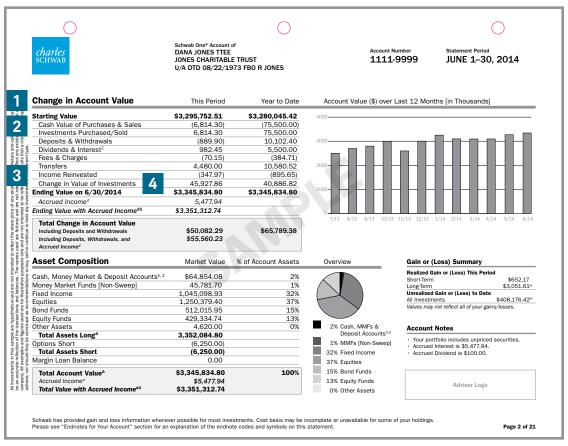
## Gauge the pulse of the marketplace.



For illustrative purposes only.

- Market Monitor—This section provides market rate information that is relevant to your investments. The Schwab Money Market Fund™ yield is the seven-day annualized yield.
- Indices—Indices lists are popular indicators of overall market performance and allow you to compare the performance of your portfolio to them. These are not total market return indices—they don't include reinvested dividends and distributions.

## View highlights of your account at a glance.



For illustrative purposes only.

- 1 Change in Account Value is organized by transaction type and corresponds to the underlying Transaction Detail sections. For example, the value displayed for Deposits & Withdrawals also matches the total amount in the Transaction Detail—Deposits & Withdrawals section.
- Cash Value of Purchases & Sales and Investments Purchased/Sold offset each other in the Change in Account Value section because purchases and sales for investments have no effect on the overall account value.
- Income Reinvested is the amount of dividends and capital gains that is reinvested. Money market dividends are automatically reinvested.

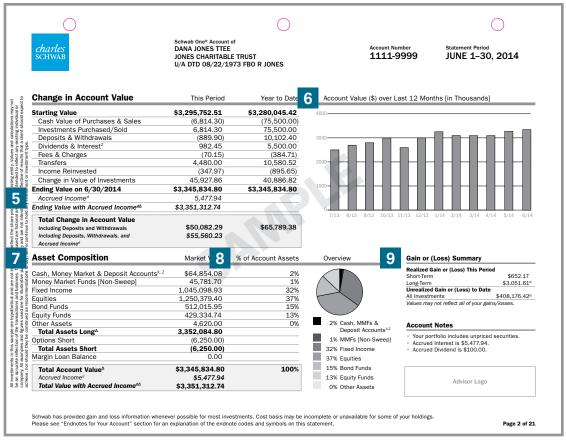
Change in Value of Investments reflects the change in value that is attributed to market growth or decline. It is calculated by removing the effects of deposits, withdrawals, fees, charges, transfers, and income that has been reinvested from the Change in Account Value (Ending Value minus Starting Value).

The formula is as follows:

**Ending Value** 

- Starting Value
- Change in Account Value
  - Deposits & Withdrawals
  - Dividends & Interest
  - Fees & Charges
  - Transfers
  - Income Reinvested
  - = Change in Value of Investments

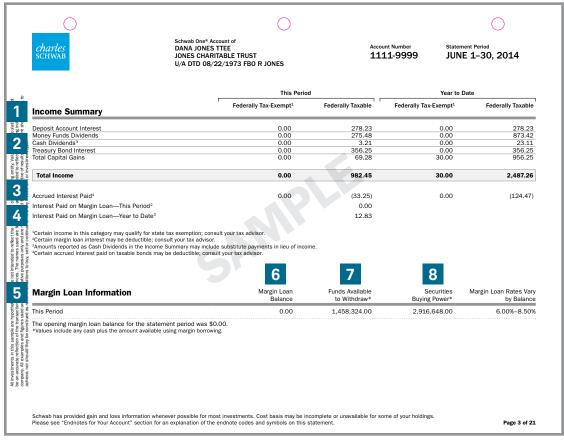
## View highlights of your account at a glance. (Continued)



For illustrative purposes only.

- Accrued Income represents the total of estimated dividends and interest for your investments that has accrued but has not yet been received. Ending Value with Accrued Income is for reference only; accrued income is not included in the actual account value.
- 6 **Historical View of Account Value** provides a quick snapshot of changes over the last 12 months.
- 7 Asset Composition offers clear portfolio details and charts. It helps you manage risk by allowing you to continually check to see if you still have the right mix of assets for your risk tolerance and goals.
- % of Account Assets column shows the percentage of each investment type relative to the overall value of your account. These figures correspond to the Overview pie chart to the right.
- Gain or (Loss) Summary recaps all closing transactions that created realized gains and losses, as well as the total unrealized gains and losses for investments in your account.

## Get an overview of your income and margin account.



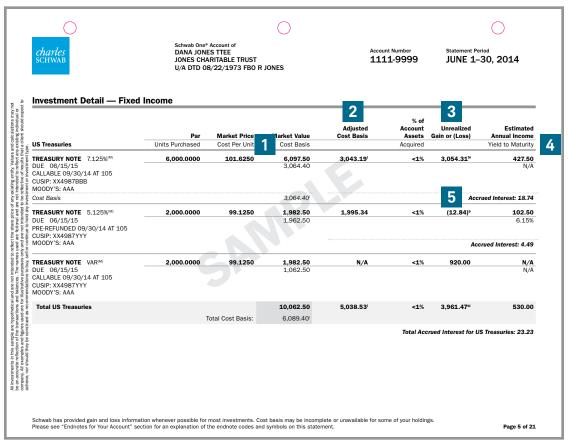
For illustrative purposes only.

- 1 Income Summary highlights the income generated by your account activity. Information is broken down into the current period and year to date, showing both federally taxable and tax-exempt income.
- Cash Dividends includes both cash dividends and shortterm capital gains, which are reported in Box 1a of IRS Form 1099 and are taxed as original income. (Long-term capital gains are reported under Total Capital Gains.)
- 3 Accrued Interest Paid is interest paid during the purchase of a bond (or bonds).
- 4 Interest Paid on Margin Loan represents the interest you have paid on margin loans. Certain margin loan interest may be deductible; please consult your tax advisor.

- Margin Loan Information helps you effectively track your margin loan. Visit schwab.com/marginloans for more information on this feature.
- 6 Margin Loan Balance is the opening margin loan balance for the statement period.
- **Funds Available to Withdraw** is the amount of money that can be borrowed and withdrawn from the account.
- Securities Buying Power is the amount of money that can be borrowed to purchase investments on margin in the account.

Note: Your statement will show the margin information only if you have that feature on your account.

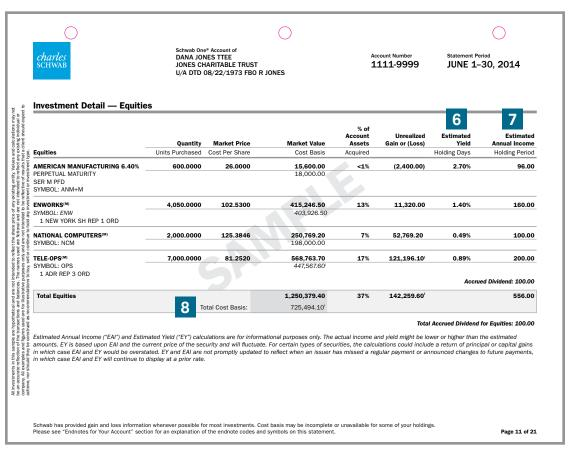
## Quickly view detailed information on your current assets.



For illustrative purposes only.

- 1 Cost Basis represents the amount paid for the investment, including applicable commissions, fees, and adjustments.
- Adjusted Cost Basis shows the amortized cost basis (for bonds bought at a premium) or the accreted cost basis (for bonds bought at a discount).
- 3 Unrealized Gain or (Loss) is the increase (or decrease) in the value of a stock or other investment that is not realized because the investment has not been sold. It is calculated by subtracting the Cost Basis or Adjusted Cost Basis from the Market Value.
- Yield to Maturity represents the average annual return on a fixed income investment, assuming the investment is held to maturity and all interest payments are reinvested at the same rate. This value is calculated based on the original cost basis and does not account for amortization and accretion.
- **Accrued Interest** represents the interest for your fixed income holdings that has accrued but has not yet been received.


# Quickly view detailed information on your current assets. (Continued)



For illustrative purposes only.

- **Estimated Yield** shows the amount of annual interest on a bond divided by the amount paid for it, expressed as a percentage.
- **7 Estimated Annual Income** is a projection of dividend income that may be earned for a particular investment during the next 365 days.
- **Total Cost Basis** is the total amount paid for the investment, calculated at the asset sub-category, category, or entire account level.


## Find important data for tax planning and reporting.



For illustrative purposes only.

- 1 Realized Gain or (Loss) is shown for investments you've sold during the statement period. Sold investments are removed using the accounting method set within the account. This information can assist you in tax preparation and planning. Data for each closing transaction are displayed as one record, which means that multiple closing tax lots for the same investment are combined into one record.
- Cost Basis represents the amount paid for the investment, including applicable commissions, fees, and adjustments.
- 3 Adjusted Cost Basis represents the amortized cost basis (for bonds bought at a premium) or the accreted cost basis (for bonds bought at a discount).
- 4 Adjusted Realized Gain or (Loss) is the realized gain (or loss) that is calculated using the Adjusted Cost Basis.

# Get a categorized view of monthly transactions.



For illustrative purposes only.

- Transaction Detail shows detailed transaction information, including quantities, prices, and trade and settlement dates. This helps you review monthly transactions against the Change in Account Value section.
- Purchases & Sales represents all buy and sell transactions within the statement period.
- 3 Deposits & Withdrawals represents all non-securities deposits and withdrawals made, including Visa® and miscellaneous credit/debit transactions, ATM fees, journal credits from and debits made to your other Schwab accounts, and any Schwab One® checks written from your account.
- **Dividends & Interest** represents dividends, interest, and capital gains distributions. It also includes miscellaneous income such as cash and non-cash liquidations, forfeitures, return of capital, and partnership distributions.
- **Fees & Charges** represents all fees charged, including advised service fees and fee adjustments made to the account.
- **Transfers** represents the total dollar value of investments transferred in or out of your account as of the date of the transfer.
- **Money Funds Detail** outlines all transactions specific to the money market funds for the entire statement period. It also shows the quantity of shares purchased and sold.

# Stay up to date with pending transactions.



For illustrative purposes only.

- 1 Trades Pending Settlement lists trades that were executed but not yet settled by the last day of the statement period.
- Pending Corporate Actions lists all corporate actions that are pending (e.g., pending dividends) as of the last day of the statement period.
- Open Orders lists all outstanding open orders on your account.

Note: Transactions listed in these sections are not included in the Ending Account Value.



For more information, please call your independent investment advisor or the Schwab Alliance™ team at **1-800-515-2157**.

All investments in this sample are hypothetical and are not intended to reflect the share price of any existing entity. Values and calculations may not be an accurate reflection of the transactions and balances. The names used are fictional and are not intended to reflect any existing individual or company. All examples and figures used are for illustrative purposes only and are not intended to be reflective of results that a client should expect to achieve, nor should they be construed as recommendations to buy, sell, or continue to hold any investment or investment type.

The material in the gain/loss sections is provided for informational purposes only, and is not intended as tax or legal advice. Please consult your tax advisor.

Schwab Advisor Services<sup>™</sup> (formerly Schwab Institutional®) is a business segment of The Charles Schwab Corporation serving independent investment advisors and includes the custody, trading, and support services of Charles Schwab & Co., Inc.

